

# Environmental product declaration

in accordance with ISO 14025 and EN 15804+A2

## NOTUS







The Norwegian EPD Foundation

**Owner of the declaration:** Systemair Production a.s.

Product: NOTUS

Declared unit: 1 pcs

**This declaration is based on Product Category Rules:** CEN Standard EN 15804:2012+A2:2019 serves as core PCR NPCR 030:2021 Part B for ventilation components **Program operator:** The Norwegian EPD Foundation

**Declaration number:** 

NEPD-8049-7719-EN

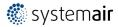
**Registration number:** 

NEPD-8049-7719-EN

Issue date: 12.11.2024

Valid to: 12.11.2029

**EPD software:** LCAno EPD generator ID: 277490



## **General information**

Product NOTUS

#### **Program operator:**

The Norwegian EPD Foundation Post Box 5250 Majorstuen, 0303 Oslo, Norway Phone: +47 977 22 020 web: www.epd-norge.no

#### **Declaration number:**

NEPD-8049-7719-EN

#### This declaration is based on Product Category Rules:

CEN Standard EN 15804:2012+A2:2019 serves as core PCR NPCR 030:2021 Part B for ventilation components

#### **Statement of liability:**

The owner of the declaration shall be liable for the underlying information and evidence. EPD Norway shall not be liable with respect to manufacturer information, life cycle assessment data and evidences.

Declared unit:

1 pcs NOTUS

#### Declared unit with option:

A1-A3,A4,C1,C2,C3,C4,D

#### **Functional unit:**

Not declared

#### General information on verification of EPD from EPD tools:

Independent verification of data, other environmental information and the declaration according to ISO 14025:2010, § 8.1.3 and § 8.1.4. Verification of each EPD is made according to EPD-Norway's guidelines for verification and approval requiring that tools are i) integrated into the company's environmental management system, ii) the procedures for use of the EPD tool are approved by EPD-Norway, and iii) the process is reviewed annually by an independent third party verifier. See Appendix G of EPD-Norway's General Programme Instructions for further information on EPD tools

#### Verification of EPD tool:

Independent third party verification of the EPD tool, background data and test-EPD in accordance with EPDNorway's procedures and guidelines for verification and approval of EPD tools.

Third party verifier:

Alexander Borg, Asplan Viak AS

(no signature required)

#### **Owner of the declaration:**

Systemair Production a.s. Contact person: Peter Sopkuliak Phone: +421 2 4020 3111 e-mail: production@systemair.sk

Manufacturer:

Systemair Production a.s.

#### Place of production:

Systemair Production a.s. Hlavná 371 900 43 Kalinkovo, Slovakia

Management system:

ISO 9001, ISO 14001

## Organisation no:

SK2020363290

#### Issue date:

12.11.2024

Valid to: 12.11.2029

#### Year of study:

2023

#### **Comparability:**

EPD of construction products may not be comparable if they not comply with EN 15804 and seen in a building context.

#### **Development and verification of EPD:**

The declaration is created using EPD tool lca.tools ver EPD2022.03, developed by LCA.no. The EPD tool is integrated in the company's management system and has been approved by EPD Norway.

Developer of EPD: Peter Sopkuliak

Reviewer of company-specific input data and EPD: Adam Began

#### **Approved:**

Håkon Hauan

Managing Director of EPD-Norway



## Product

#### **Product description:**

NOTUS-R is a constant air flow volume controller with mechanical type of operation (no need for auxiliary energy). The product is intended to control the constant air flow independently of the duct air pressure in the range of 50 Pa to 1000 Pa.

#### **Product specification**

The NOTUS air volume controllers are available in various options and sizes.

Specific EPD data is provided as a reference for the NOTUS-R-160-M0 model.

Correction factors for other sizes can be estimated using the table in the Technical Data section below.

Materials	kg	%
Metal - Galvanized Steel	0,13	6,07
Plastic - Polyethylene	0,25	11,66
Rubber, synthetic	0,07	3,52
Metal - Steel	0,11	5,12
Plastics	1,24	58,98
Total	1,80	85,35
Packaging	ka	%
Packaging	kg	70
Packaging - Cardboard	0,06	3,00
Packaging - label, supercalendered	0,01	0,66
Packaging - Wood	0,23	10,99
Total incl. packaging	2,11	14,65

#### Technical data:

Technical details can be found at the following link: https://design.systemair.com.

To estimate the Global Warming Potential (GWPtot) correction factor for specific product sizes, use the table below. For sizes not listed, calculate the correction factor using the equations provided.

Each NOTUS type has a specific equation. The correction factor for NOTUS-S is calculated by multiplying a coefficient by the area "A" in m<sup>2</sup>, derived from the product's nominal dimensions and adding a constant. In case of NOTUS-R the nominal dimension "DN" in millimeters is used.

The equation for each type is as follows: NOTUS-R factor =  $0,000019662 * DN^2 + 0,00167468 * DN + 0,228653$ NOTUS-S factor =  $9,3207967 * A^2 + 6,94668 * A + 0,769422$ 

The coefficients and constants in each equation are specific to each product type and adjust for GWPtot differences between models. These equations enable you to estimate GWPtot correction factor for product sizes not listed in the table. By calculating "A" or "DN" for desired product size and applying the appropriate type of equation, you can determine the GWPtot correction factor.

Product	Size	Weight (kg)	GWP-total (A1-A3) (kg CO2 eq)	Factor (-)
NOTUS-R	80	1,2	7,77	0,532
NOTUS-R	100	1,37	8,62	0,591
NOTUS-R	125	1,6	10,24	0,702
NOTUS-R	160	2,11	14,6	1
NOTUS-R	200	2,77	18,54	1,27
NOTUS-R	250	4,26	28,8	1,973
NOTUS-R	400	8,48	58,81	4,029
NOTUS-S	200x100	4,55	12,97	0,888
NOTUS-S	400x200	8,31	21	1,439
NOTUS-S	500x250	10,58	25,99	1,781
NOTUS-S	600x250	11,95	29,05	1,99
NOTUS-S	600x600	25,9	65,41	4,481

#### Market:

Europe.

#### **Reference service life, product**

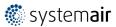
Dependent on the application of the product.

Reference service life, building or construction works

Not declared.

## **LCA: Calculation rules**

**Declared unit:** 



#### 1 pcs NOTUS

#### **Cut-off criteria:**

All major raw materials and all the essential energy is included. The production processes for raw materials and energy flows with very small amounts (less than 1%) are not included. These cut-off criteria do not apply for hazardous materials and substances.

#### Allocation:

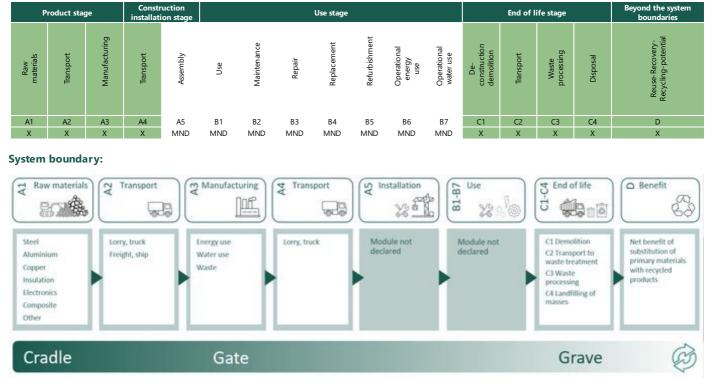
The allocation is made in accordance with the provisions of EN 15804. Energy, water and waste production in-house is allocated equally among all products through mass allocation. Effects of primary production of recycled materials is allocated to the main product in which the material was used. The recycling process and transportation of the material is allocated to this analysis.

#### Data quality:

Specific data for the product composition are provided by the manufacturer. The data represent the production of the declared product and were collected for EPD development in the year of study. Background data is based on EPDs according to EN 15804 and different LCA databases. The data quality of the raw materials in A1 is presented in the table below.

Materials	Source	Data quality	Year
Metal - Galvanized Steel	Modified ecoinvent 3.6	Database	2019
Metal - Steel	ecoinvent 3.6	Database	2019
Packaging - Cardboard	ecoinvent 3.6	Database	2019
Packaging - label, supercalendered	Ecoinvent 3.6	Database	2019
Packaging - Wood	Modified ecoinvent 3.6	Database	2019
Plastic - Polyethylene	ecoinvent 3.6	Database	2019
Plastics	ecoinvent 3.6	Database	2019
Rubber, synthetic	ecoinvent 3.6	Database	2019

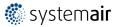




## System boundaries (X=included, MND=module not declared, MNR=module not relevant)

#### Additional technical information:

For comprehensive technical information and documentation, please refer to the official Systemair website at https://www.systemair.com or the dedicated product-specific site at https://design.systemair.com.

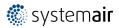


## LCA: Scenarios and additional technical information

The following information describe the scenarios in the different modules of the EPD.

For A4 and C2, a generic transportation distance (EURO6 truck) of 300 km and 50 km, respectively, is declared. The true transportation distance can be provided in the project-specific EPD.

Transport from production place to user (A4)	Capacity utilisation (incl. return) %	Distance (km)	Fuel/Energy Consumption	Unit	Value (Liter/tonne)
Truck, 16-32 tonnes, EURO 6 (km)	36,7 %	300	0,043	l/tkm	12,90
De-construction demolition (C1)	Unit	Value			
Demolition of building per kg of ventilation product (kg)	kg/DU	1,80			
Transport to waste processing (C2)	Capacity utilisation (incl. return) %	Distance (km)	Fuel/Energy Consumption	Unit	Value (Liter/tonne)
Truck, 16-32 tonnes, EURO 6 (km)	36,7 %	50	0,043	l/tkm	2,15
Waste processing (C3)	Unit	Value			
Materials to recycling (kg)	kg	0,21			
Waste treatment per kg Rubber, incineration (kg)	kg	0,07			
Waste treatment per kg Plastics, from incineration (kg)	kg	0,62			
Waste treatment per kg Polyethylene (PE), incineration (kg)	kg	0,12			
Disposal (C4)	Unit	Value			
Waste, steel, to landfill (kg)	kg	0,02			
Landfilling of ashes from incineration of Rubber, process per kg ashes and residues (kg)	kg	0,00			
Waste, plastic, mixture, to landfill (kg)	kg	0,74			
Landfilling of ashes from incineration of Plastics, process per kg ashes and residues (kg)	kg	0,01			
Landfilling of ashes from incineration of Polyethylene (PE), process per kg ashes and residues (kg)	kg	0,00			
Benefits and loads beyond the system boundaries (D)	Unit	Value			
Substitution of primary steel with net scrap (kg)	kg	0,14			
Substitution of thermal energy, district heating (MJ)	MJ	5,15			
Substitution of electricity (MJ)	MJ	0,34			



## LCA: Results

The LCA results are presented below for the declared unit defined on page 2 of the EPD document.

Environ	Environmental impact									
	Indicator	Unit	A1-A3	A4	C1	C2	C3	C4	D	
P	GWP-total	kg CO <sub>2</sub> -eq	1,46E+01	1,03E-01	2,37E-03	1,72E-02	2,06E+00	8,59E-02	-1,90E-01	
P	GWP-fossil	kg CO <sub>2</sub> -eq	1,46E+01	1,03E-01	2,37E-03	1,72E-02	2,06E+00	8,59E-02	-1,89E-01	
P	GWP-biogenic	kg CO <sub>2</sub> -eq	3,54E-02	4,28E-05	4,45E-07	7,13E-06	6,47E-05	8,03E-06	-1,49E-04	
P	GWP-luluc	kg CO <sub>2</sub> -eq	6,15E-03	3,68E-05	1,87E-07	6,13E-06	2,58E-05	1,78E-06	-1,10E-03	
Ò	ODP	kg CFC11 -eq	4,19E-07	2,34E-08	5,13E-10	3,90E-09	1,03E-08	2,44E-09	-2,17E-03	
Ê	AP	mol H+ -eq	6,55E-02	2,97E-04	2,48E-05	4,95E-05	2,86E-04	6,47E-05	-1,04E-03	
	EP-FreshWater	kg P -eq	6,95E-04	8,26E-07	8,64E-09	1,38E-07	1,03E-06	8,66E-08	-1,24E-05	
	EP-Marine	kg N -eq	1,98E-02	5,88E-05	1,10E-05	9,80E-06	1,12E-04	1,12E-04	-2,44E-04	
-	EP-Terrestial	mol N -eq	1,24E-01	6,57E-04	1,20E-04	1,10E-04	1,15E-03	2,62E-04	-2,54E-03	
	POCP	kg NMVOC -eq	3,90E-02	2,52E-04	3,31E-05	4,20E-05	2,80E-04	9,23E-05	-1,04E-03	
***	ADP-minerals&metals <sup>1</sup>	kg Sb-eq	4,21E-04	2,85E-06	3,64E-09	4,76E-07	4,22E-07	6,04E-08	-3,04E-06	
B	ADP-fossil <sup>1</sup>	MJ	2,40E+02	1,56E+00	3,27E-02	2,60E-01	2,97E-01	1,80E-01	-1,76E+00	
<u>%</u>	WDP <sup>1</sup>	m <sup>3</sup>	7,17E+02	1,51E+00	6,94E-03	2,52E-01	1,20E+00	1,52E+00	2,93E+00	

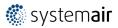
GWP-total = Global Warming Potential total; GWP-fossil = Global Warming Potential fossil fuels; GWP-biogenic = Global Warming Potential biogenic; GWP-luluc = Global Warming Potential land use and land use change; ODP = Depletion potential of the stratospheric ozone layer; AP = Acidification potential, Accumulated Exceedance; EP-freshwater = Eutrophication potential, fraction of nutrients reaching freshwater end compartment; EP-marine = Eutrophication potential of tropospheric ozone; ADP-minerals&metals = Abiotic depletion potential for non-fossil resources; ADP-fossil = Abiotic depletion for fossil resources potential; WDP = Water (user) deprivation potential, deprivation-weighted water consumption

"Reading example: 9,0 E-03 = 9,0\*10-3 = 0,009" \*INA Indicator Not Assessed

1. The results of this environmental impact indicator shall be used with care as the uncertainties on these results are high or as there is limited experienced with the indicator

#### **Remarks to environmental impacts**

Air distribution components directly affect the pressure drop / energy efficiency of the ventilation system and consequently the operational energy use of the building. To properly evaluate the environmental performance and impact of the product, these factors must be taken into account.



Additional	Additional environmental impact indicators									
li	ndicator	Unit	A1-A3	A4	C1	C2	C3	C4	D	
	PM	Disease incidence	5,14E-07	6,33E-09	6,57E-10	1,06E-09	1,49E-09	1,24E-09	-2,81E-08	
	IRP <sup>2</sup>	kgBq U235 -eq	3,92E-01	6,83E-03	1,40E-04	1,14E-03	1,09E-03	8,67E-04	-2,15E-03	
	ETP-fw <sup>1</sup>	CTUe	6,65E+01	1,16E+00	1,79E-02	1,93E-01	4,31E+00	2,19E-01	-1,12E+01	
46.* *	HTP-c <sup>1</sup>	CTUh	6,89E-09	0,00E+00	0,00E+00	0,00E+00	1,29E-10	9,00E-12	-8,07E-10	
42	HTP-nc <sup>1</sup>	CTUh	1,08E-07	1,27E-09	1,60E-11	2,11E-10	2,99E-09	1,54E-10	1,44E-08	
è	SQP <sup>1</sup>	dimensionless	3,41E+01	1,09E+00	4,15E-03	1,82E-01	5,78E-02	6,75E-01	-2,95E+00	

PM = Particulate Matter emissions; IRP = Ionizing radiation – human health; ETP-fw = Eco toxicity – freshwater; HTP-c = Human toxicity – cancer effects; HTP-nc = Human toxicity – non cancer effects; SQP = Potential Soil Quality Index (dimensionless)

"Reading example: 9,0 E-03 = 9,0\*10-3 = 0,009" \*INA Indicator Not Assessed

1. The results of this environmental impact indicator shall be used with care as the uncertainties on these results are high or as there is limited experienced with the indicator

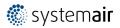
2. This impact category deals mainly with the eventual impact of low dose ionizing radiation on human health of the nuclear fuel cycle. It does not consider effects due to possible nuclear accidents, occupational exposure nor due to radioactive waste disposal in underground facilities. Potential ionizing radiation from the soil, from radon and from some construction materials is also not measured by this indicator.



Resource use									
	ndicator	Unit	A1-A3	A4	C1	C2	C3	C4	D
	PERE	MJ	1,11E+01	2,24E-02	1,77E-04	3,73E-03	2,67E-02	8,33E-03	-2,74E+00
	PERM	MJ	0,00E+00	0,00E+00	0,00E+00	0,00E+00	0,00E+00	0,00E+00	0,00E+00
~ <b>F</b> 3	PERT	MJ	1,11E+01	2,24E-02	1,77E-04	3,73E-03	2,67E-02	8,33E-03	-2,74E+00
B	PENRE	MJ	1,87E+02	1,56E+00	3,27E-02	2,60E-01	2,97E-01	1,80E-01	-1,76E+00
Lie	PENRM	MJ	5,23E+01	0,00E+00	0,00E+00	0,00E+00	-5,23E+01	0,00E+00	0,00E+00
IA	PENRT	MJ	2,40E+02	1,56E+00	3,27E-02	2,60E-01	-5,20E+01	1,80E-01	-1,76E+00
	SM	kg	5,35E-02	0,00E+00	1,60E-05	0,00E+00	0,00E+00	0,00E+00	0,00E+00
	RSF	MJ	4,02E-01	8,00E-04	4,35E-06	1,33E-04	6,70E-04	1,74E-04	5,28E-03
1	NRSF	MJ	3,12E-01	2,86E-03	6,40E-05	4,77E-04	0,00E+00	1,02E-03	1,09E-02
\$	FW	m <sup>3</sup>	3,47E-01	1,67E-04	1,68E-06	2,79E-05	7,40E-04	2,28E-04	-3,51E-03

PERE = Use of renewable primary energy excluding renewable primary energy resources used as raw materials; PERM = Use of renewable primary energy resources used as raw materials; PERT = Total use of renewable primary energy resources; PENRE = Use of non renewable primary energy excluding non-renewable primary energy resources; SENRE = Use of non renewable primary energy resources; SENRE = Use of secondary materials; PENRT = Total use of non renewable primary energy resources; SM = Use of secondary materials; RERT = Total use of non renewable primary energy resources; SM = Use of secondary materials; RERT = Use of renewable secondary fuels; NRSF = Use of non-renewable secondary fuels; FW = Net use of fresh water

"Reading example: 9,0 E-03 = 9,0\*10-3 = 0,009" \*INA Indicator Not Assessed



End of life - Waste	End of life - Waste									
In	dicator	Unit	A1-A3	A4	C1	C2	C3	C4	D	
Â	HWD	kg	3,06E-02	8,06E-05	9,62E-07	1,34E-05	0,00E+00	6,58E-03	-8,46E-04	
Ū	NHWD	kg	1,06E+00	7,60E-02	3,87E-05	1,27E-02	0,00E+00	7,75E-01	-7,51E-02	
6	RWD	kg	3,52E-04	1,06E-05	2,27E-07	1,77E-06	0,00E+00	1,16E-06	-1,80E-06	

HWD = Hazardous waste disposed; NHWD = Non-hazardous waste disposed; RWD = Radioactive waste disposed

"Reading example: 9,0 E-03 = 9,0\*10-3 = 0,009" \*INA Indicator Not Assessed


End of life - Output flo	End of life - Output flow									
Indicat	or	Unit	A1-A3	A4	C1	C2	C3	C4	D	
¢۵	CRU	kg	0,00E+00							
	MFR	kg	5,73E-01	0,00E+00	1,58E-05	0,00E+00	2,12E-01	6,68E-05	0,00E+00	
DB	MER	kg	2,79E-02	0,00E+00	4,88E-08	0,00E+00	1,97E-01	1,63E-06	0,00E+00	
50	EEE	MJ	1,38E-02	0,00E+00	1,67E-07	0,00E+00	3,40E-01	1,06E-04	0,00E+00	
Þ	EET	MJ	2,09E-01	0,00E+00	2,53E-06	0,00E+00	5,14E+00	1,60E-03	0,00E+00	

CRU = Components for re-use; MFR = Materials for recycling; MER = Materials for energy recovery; EEE = Exported energy electrical; EET = Exported energy thermal

"Reading example: 9,0 E-03 = 9,0\*10-3 = 0,009" \*INA Indicator Not Assessed

Biogenic Carbon Content							
Indicator	Unit	At the factory gate					
Biogenic carbon content in product	kg C	0,00E+00					
Biogenic carbon content in accompanying packaging	kg C	0,00E+00					

Note: 1 kg biogenic carbon is equivalent to 44/12 kg CO2



## **Additional requirements**

#### Greenhouse gas emissions from the use of electricity in the manufacturing phase

National production mix from import, low voltage (production of transmission lines, in addition to direct emissions and losses in grid) of applied electricity for the manufacturing process (A3).

Electricity mix	Source	Amount	Unit
Electricity, Slovakia (kWh)	ecoinvent 3.6	519,35	g CO2-eq/kWh
Electricity, Solar, Slovakia (kWh)	ecoinvent 3.6	91,57	g CO2-eq/kWh

#### **Dangerous substances**

The product contains no substances on the REACH Candidate list at or above 100 ppm, 0,01 % by weight.

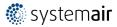
#### Indoor environment

Air distribution products are essential in creating good indoor environments. Proper air distribution is a determining factor for ventilation efficiency, achieving thermal comfort and good indoor air quality.

#### **Additional Environmental Information**

Additional environmental impact indicators required in NPCR Part A for construction products								
Indicator Unit A1-A3 A4 C1 C2 C3 C4 D							D	
GWPIOBC	kg CO <sub>2</sub> -eq	1,46E+01	1,03E-01	2,37E-03	1,72E-02	2,06E+00	8,77E-02	-2,69E-01

GWP-IOBC: Global warming potential calculated according to the principle of instantaneous oxidation. In order to increase the transparency of biogenic carbon contribution to climate impact, the indicator GWP-IOBC is required as it declares climate impacts calculated according to the principle of instantaneous oxidation. GWP-IOBC is also referred to as GWP-GHG in context to Swedish public procurement legislation.



## Bibliography

ISO 14025:2010 Environmental labels and declarations - Type III environmental declarations - Principles and procedures.

ISO 14044:2006 Environmental management - Life cycle assessment - Requirements and guidelines.

EN 15804:2012 + A2:2019 Environmental product declaration - Core rules for the product category of construction products.

ISO 21930:2017 Sustainability in buildings and civil engineering works - Core rules for environmental product declarations of construction products.

ecoinvent v3, Allocation, cut-off by classification, Swiss Centre of Life Cycle Inventories.

Iversen et al., (2021) eEPD v2021.09 Background information for EPD generator tool system verification, LCA.no Report number: 07.21 Graafland and Iversen (2022) EPD generator for NPCR 030 Ventilation components, Background information for EPD generator application and LCA data, LCA.no report number: 12.22

NPCR Part A: Construction products and services. Ver. 2.0. April 2021, EPD-Norge. NPCR 030 Part B for Ventilation components, Ver. 1.0, 18.05.2021, EPD Norway.

and norge	Program operator and publisher	Phone: +47 977 22 020
🕲 epd-norge	The Norwegian EPD Foundation	e-mail: post@epd-norge.no
Global program operatør	Post Box 5250 Majorstuen, 0303 Oslo, Norway	web: www.epd-norge.no
••••	Owner of the declaration:	Phone: +421 2 4020 3111
🎆 system <b>air</b>	Systemair Production a.s.	e-mail: production@systemair.sl
	Hlavná 371, 900 43 Kalinkovo	web: www.systemair.com/sk
LCA	Author of the Life Cycle Assessment	Phone: +47 916 50 916
	LCA.no AS	e-mail: post@lca.no
	Dokka 6A, 1671 Kråkerøy	web: www.lca.no
$\bigcirc$	Developer of EPD generator	Phone: +47 916 50 916
(LCA)	LCA.no AS	e-mail: post@lca.no
no	Dokka 6A, 1671 Kråkerøy	web: www.lca.no
FCO PLATEORM	ECO Platform	web: www.eco-platform.org
EPD	ECO Portal	web: ECO Portal
VERIFIED		